


391 N. Main Street, Lansing, Kansas



2,412 SF Building on .92 Acres | Call for Pricing

DEMOGRAPHICS

| | 1 mile | 3 miles | 5 miles |
|-----------------------|----------|-----------|----------|
| Estimated Population | 7,157 | 21,255 | 41,747 |
| Avg. Household Income | \$93,716 | \$104,326 | \$87,007 |

- Former Burger King drive-thru FOR LEASE
- Located on a hard corner with full access
- Prime visibility and excellent traffic counts
- Surrounded by national restaurant chains

CLICK HERE TO VIEW MORE LISTING INFORMATION

For More Information Contact: PHIL PECK, CCIM | 816.412.7364 | ppeck@blockandco.com DAVID BLOCK | 816.412.7400 | <u>dblock@blockandco.com</u>

Block & Company, Inc., Realtors | 605 W. 47th Street, Ste. 200, Kansas City, MO 64112 | 816.753.6000 | www.blockandco.com

alton furnished regarding property for sale or lease is from sources deemed reliable, but no warranty or representation is made as to the accuracy thereof and the same is subject to errors, omissions, chances of prices, rental or other conditions, prior sale or lease or withdrawal without



391 N. Main Street, Lansing, Kansas

AERIAL



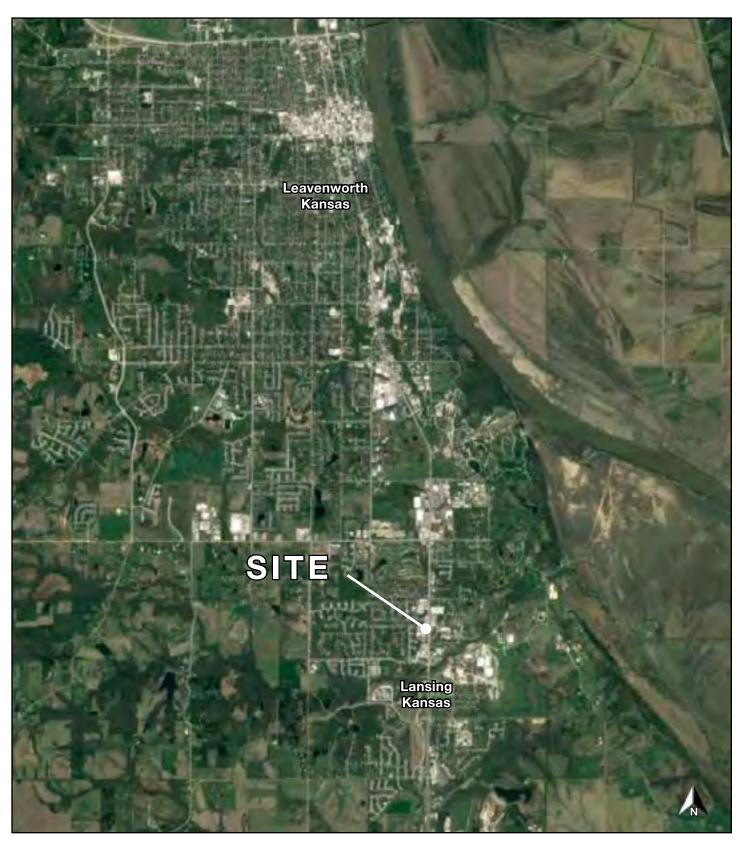
Block & Company, Inc., Realtors | 605 W. 47th Street, Ste. 200, Kansas City, MO 64112 | 816.753.6000 | www.blockandco.com

All information furnished regarding property for sale or lease is from sources deemed reliable, but no warranty or representation is made as to the accuracy thereof and the same is subject to errors, ornissions, changes of prices, rental or other conditions, prior sale or lease or withdrawal without n




391 N. Main Street, Lansing, Kansas

AERIAL



Block & Company, Inc., Realtors | 605 W. 47th Street, Ste. 200, Kansas City, MO 64112 | 816.753.6000 | www.blockandco.com





391 N. Main Street, Lansing, Kansas

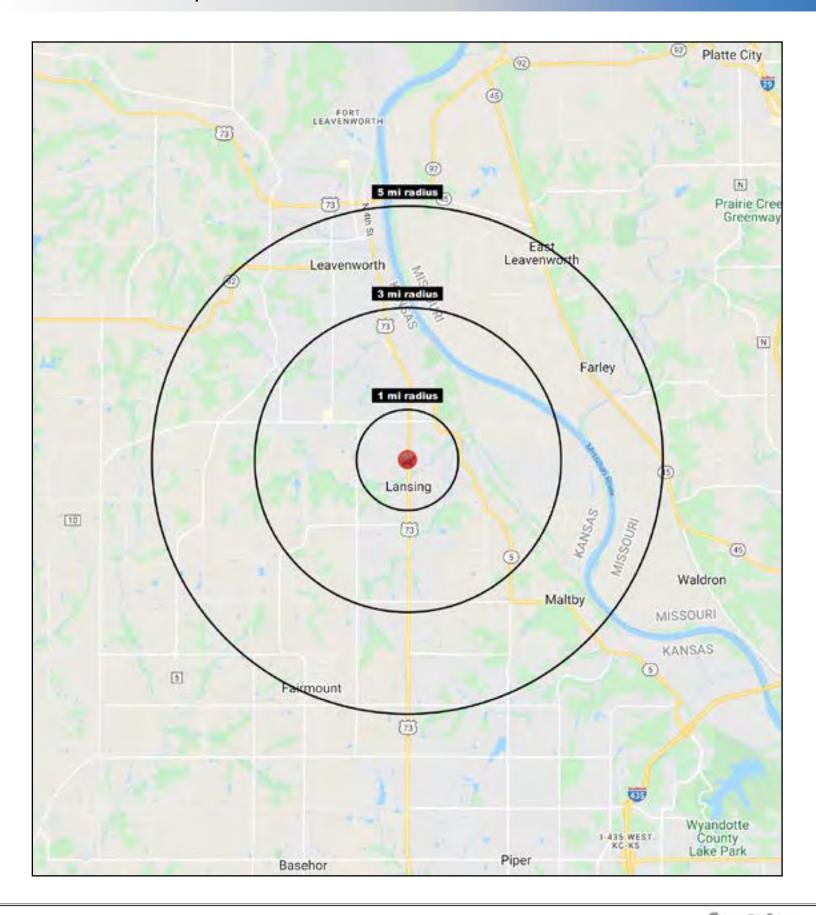


Block & Company, Inc., Realtors | 605 W. 47th Street, Ste. 200, Kansas City, MO 64112 | 816.753.6000 | www.blockandco.com

All information furnished regarding property for sale or lease is from sources deemed reliable, but no warranty or representation is made as to the accuracy thereof and the same is subject to errors, omissions, changes of prices, rental or other conditions, prior sale or lease or withdrawal without not



391 N. Main Street, Lansing, Kansas



Block & Company, Inc., Realtors | 605 W. 47th Street, Ste. 200, Kansas City, MO 64112 | 816.753.6000 | www.blockandco.com





391 N. Main Street, Lansing, Kansas

| 391 N. Main Street | 1 mi | 3 mi | 5 mi |
|---|----------|-----------|----------|
| Lansing, KS 66043 | radius | radius | radius |
| Population | | | |
| 2021 Estimated Population | 7,157 | 21,255 | 41,747 |
| 2026 Projected Population | 7,305 | 21,762 | 42,741 |
| 2020 Census Population | 7,237 | 21,085 | 41,772 |
| 2010 Census Population | 7,595 | 20,276 | 39,665 |
| Projected Annual Growth 2021 to 2026 | 0.4% | 0.5% | 0.5% |
| Historical Annual Growth 2010 to 2021 | -0.5% | 0.4% | 0.5% |
| 2021 Median Age | 38.0 | 36.7 | 37.6 |
| Households | | | |
| 2021 Estimated Households | 2,085 | 6,992 | 15,447 |
| 2026 Projected Households | 2,123 | 7,113 | 15,676 |
| 2020 Census Households | 2,097 | 6,922 | 15,461 |
| 2010 Census Households | 1,927 | 6,387 | 14,321 |
| Projected Annual Growth 2021 to 2026 | 0.4% | 0.3% | 0.3% |
| Historical Annual Growth 2010 to 2021 | 0.7% | 0.9% | 0.7% |
| Race and Ethnicity | | | |
| 2021 Estimated White | 62.3% | 65.0% | 69.3% |
| 2021 Estimated Black or African American | 27.2% | 20.9% | 16.4% |
| 2021 Estimated Asian or Pacific Islander | 2.2% | 3.3% | 2.5% |
| 2021 Estimated American Indian or Native Alaskan | 0.6% | 0.5% | 0.6% |
| 2021 Estimated Other Races | 7.8% | 10.3% | 11.3% |
| 2021 Estimated Hispanic | 5.3% | 6.6% | 7.2% |
| Income | | | |
| 2021 Estimated Average Household Income | \$93,716 | \$104,326 | \$87,007 |
| 2021 Estimated Median Household Income | \$76,388 | \$81,933 | \$73,167 |
| 2021 Estimated Per Capita Income | \$31,756 | \$36,800 | \$33,533 |
| Education (Age 25+) | | | |
| 2021 Estimated Elementary (Grade Level 0 to 8) | 1.7% | 1.7% | 1.7% |
| 2021 Estimated Some High School (Grade Level 9 to 11) | 9.0% | 6.8% | 6.2% |
| 2021 Estimated High School Graduate | 30.2% | 30.1% | 28.5% |
| 2021 Estimated Some College | 23.6% | 22.0% | 23.9% |
| 2021 Estimated Associates Degree Only | 7.1% | 7.1% | 8.4% |
| 2021 Estimated Bachelors Degree Only | 17.8% | 17.9% | 18.1% |
| 2021 Estimated Graduate Degree | 10.5% | 14.3% | 13.3% |
| Business | | | |
| 2021 Estimated Total Businesses | 180 | 473 | 1,034 |
| 2021 Estimated Total Employees | 2,457 | 6,861 | 12,620 |
| 2021 Estimated Employee Population per Business | 13.6 | 14.5 | 12.2 |
| 2021 Estimated Residential Population per Business | 39.7 | 44.9 | 40.4 |

Block & Company, Inc., Realtors | 605 W. 47th Street, Ste. 200, Kansas City, MO 64112 | 816.753.6000 | www.blockandco.com

